INDIA EDITION **ANNOUNCEMENT**



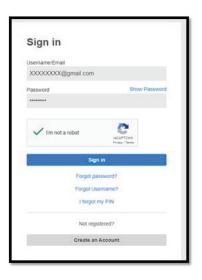
Now Preferred Customer can change their Mailing Address on MyHerbalife.com

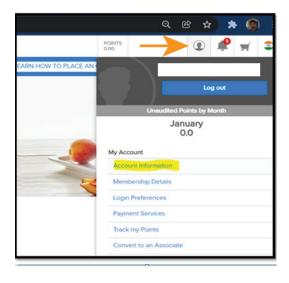
It just takes few minutes for the Preferred Customer to change their Mailing address at https://in.myherbalife.com

Steps to be followed to change the Preferred Customer Mailing address:

Step 1: Visit https://in.myherbalife.com, provide your user ID & password.

Step 2: Click On Account information by navigating to Mini profile:





Precautionary Measures

Wear Mask

Maintain Social Distancing



Sanitize Your Hands



Herbalife Nutrition products are exclusively sold ONLY through our Independent Associates and not by unauthorized sellers selling on any e-commerce platforms like Amazon, Flipkart, Snapdeal, etc. Herbalife products purchased from these e-commerce platforms will not be protected under our 30-day money-back guarantee. For details, please reach out to our Associate Service team at 080-40311444.









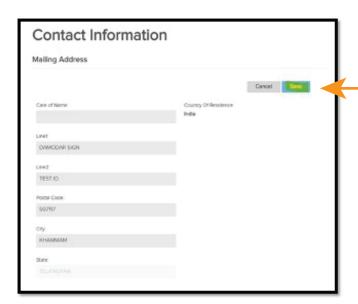
INDIA EDITION ANNOUNCEMENT



Step 3: Click on Edit button under **Mailing address:**

Step 4: Provide the new address and click on save button





Key Point to remember:

 Preferred Customer can only change their Mailing address within India through online at MyHerbalife.com.

> Precautionary Measures

Wear Mask



Maintain Social Distancing



Sanitize Your Hands



Herbalife Nutrition products are exclusively sold ONLY through our Independent Associates and not by unauthorized sellers selling on any e-commerce platforms like Amazon, Flipkart, Snapdeal, etc. Herbalife products purchased from these e-commerce platforms will not be protected under our 30-day money-back guarantee. For details, please reach out to our Associate Service team at 080-40311444.









